

XPB Series Thermocouple Input Isolated Barrier Data Sheet

1. General

XPB Series Thermocouple Input Isolated Barrier converts thermocouple signal in hazardous area into a standard process signal that have a linear relationship with the temperature, and outputs to the safe area. It is intelligent, input type of thermocouple and temperature range can be configured through computer. It restricts the energy from intrinsically safe port to hazardous area, insuring the system against explosion. It widely used in chemical industry, petroleum, natural gas, electricity, and other industrial fields. It is connected with all kinds of intrinsic safety instruments and used as the associated equipment of intrinsically safe explosion-proof system.



The product meets *GB3836.1-2010 Explosive atmospheres - Part 1: Equipment-General requirements* and *GB3836.4-2010 Explosive atmospheres - Part 4: Equipment protection by intrinsic safety "i"*. It has passed the test of China National Test Centre for Explosion Protect Electrical Products and obtained the Explosion-proof Certificate.

2. Features

- Input, output and power are completely isolated, with strong anti-interference ability
- ◆ PC programmable
- ◆ High accuracy, high linearity, long term running stability
- Modular design, small size, low power consumption, suitable for intensive installation
- Plug-in construction, easy installation, disassembly and maintenance

3. Safety Description

Approvals: [Exia Ga] II C

Equipment	Terminal 1 to 4, 1 to 6, 4 to 6
Um	250V
Uo	6.6V
lo	68mA
Po	113mW
Co	5µF
Lo	5mH

4. Specifications

Power supply: DC24V±10% Power consumption: ≤1.5W

Input: K、S、E、B、R、T、J 、N, etc, hazardous area

Cold junction compensation: external (NTC)

0~50°C, error < 1°C

Output: DC voltage, DC current, safe area Load resistance: voltage output $\geqslant 10 \text{K}\Omega$ current output $\leqslant 350\Omega$

Accuracy: $\pm 0.2\%$ F.S (Δ R>10mV)

 $\pm 0.4\%$ F.S (10mV $\geqslant \Delta$ R $\geqslant 5$ mV)

Temp. coefficient: ≤±100PPM/℃

Insulation resistance: ≥100MΩ/500VDC

Dielectric strength:

input/output \geq 2000VAC (1min) input/power \geq 2000VAC (1min) output/power \geq 1000VAC (1min)

Operating temperature: 0~50°C Storage temperature: -40~85°C Operating humidity: 10~90%RH Atmospheric pressure: 86~106kPa

Installation: DIN 35mm rail

Dimension: 122mm×18mm×96mm

Addr: Building B, Ascendasi Hub, No. 5 Xinghan Road, SIP

Tel: +86-512-68381801 +86-512-68381802

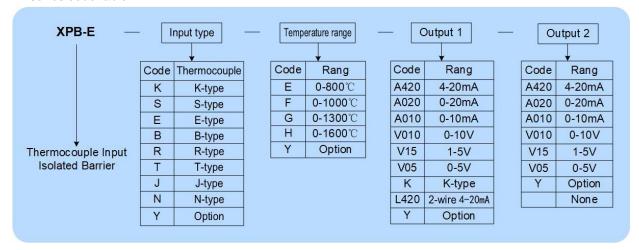
Fax: +86-512-68381803 +86-512-68381939

Web: http://www.surpon.com



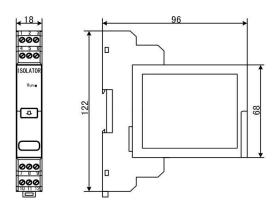
5. Ordering Information

XPB series code table :

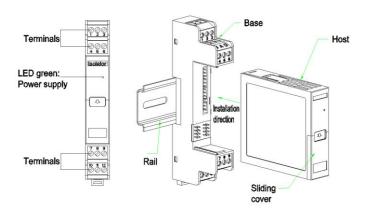


6. Dimension & Installation

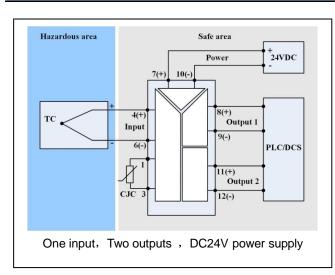


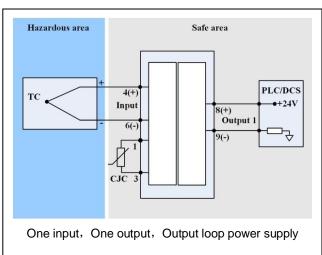


Installation



7. Typical Connection





Note: The connection diagrams given in this manual are typical. When installing, please refer to the connection diagram on the product.

Addr: Building B, Ascendasi Hub, No. 5 Xinghan Road, SIP

Tel: +86-512-68381801 +86-512-68381802

- 2 -



8. Examples of ordering

Refer to the code table above and provide the model number correctly.

Example 1 input: hazardous area, one channel K-type thermocouple, 0-800°C, output: safe area, one channel 4-20mA, power supply: 24VDC

order model: XPB-E-K-E-A420

Example 2 input: hazardous area, one channel S-type thermocouple, 0-1300°C, output: safe area, two channels 4-20mA, power supply: 24VDC

order model: XPB-E-S-G-A420-A420 (abbreviated as: XPB-E-S-G-2A420)

Example 3 input: hazardous area, one channel K-type thermocouple, 0-1000℃, output: safe area, one channel 2-wire 4-20mA, power supply: output loop

order model: XPB-E-K-F-L420

9. Explosion-proof Certificate







Please Scan